Lean Enterprise Approach for Programs

Value Stream Mapping and Analysis

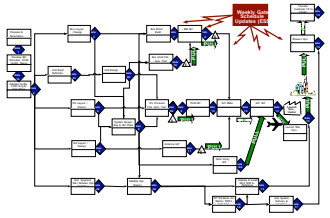

Current State Value Stream Map

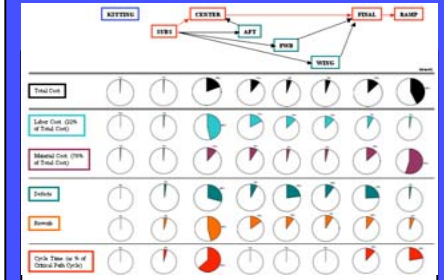

Pareto Analysis "Dial Chart"

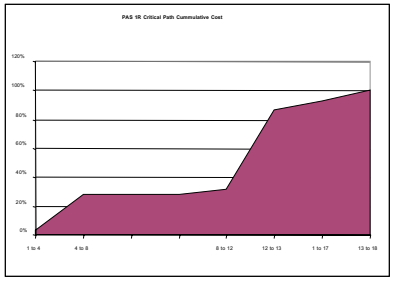

Cumulative Cost Curve

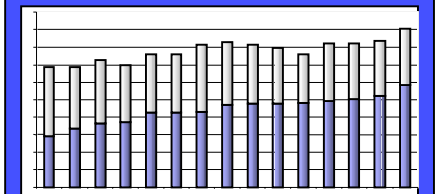

Lean Assessment

Program A
Business Goals/Objectives:
Year 20xx
Cost = $w
Cycle time = x mo.
Inventory turns = y
EP = z

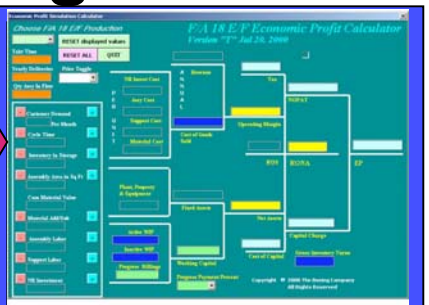

EP Calculator

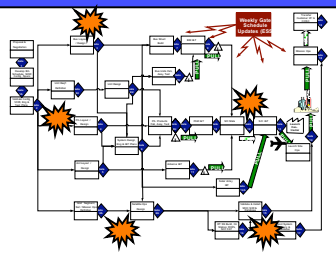

Future State (1-2 yrs) Value Stream Map

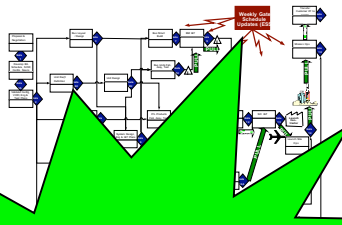

Results!
Cost = $w
Cycle time = x mo.
Inventory turns = y
EP = z

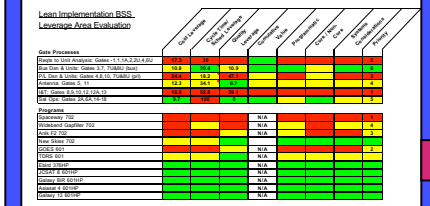

Prioritized opportunities for improvement

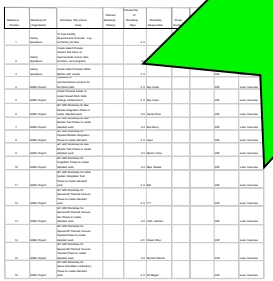

Microsoft Project Lean Implementation Plan

- Training
- Workshops
- Events